

AUT-701



AUT-701 Unique & Powerful Titration System

Enhanced Specification for Extraordinary QC and R&D Activities



Simultaneous Dual Titration Capability

Adding a second burette and other items to the standard configuration (single titration system) provides capability to perform two different titration methods (such as neutralization and redox) at the same time. Simultaneous measurement of pH and neutralization titration is also possible. By connecting two Model TTT-710 turntables, simultaneous measurement of multiple samples is also possible.

Single Titration System

Standard configuration



Dual Titration System

Two different titration methods can be performed simultaneously

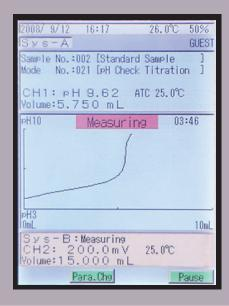


Suggested Configuration for Dual Titration System (pH & ORP)

Standard (single) titration system with additional equipment added (ABT-7 Auto Burette, ST-7 Magnetic Stirrer, ORP Electrode, Electrode Stand & Electrode Holder).



Easy-to-Read Backlit Color LCD



Wide Range of Titration Methods Available (up to 4 electrodes/ 10 burettes)

Standard configuration includes 2pH/mV inputs. Optional titration units such as Photometric, Polarization and Conductivity can be connected to 3ch and 4ch. In addition, up to 10 sets of burette can be connected which allows multi-titration mode and advanced sequential titration to be available.

Advanced Validation Support Feature (logging and display of ambient temp. & RH)

pH calibration history (max 20 sets) function, burette volume checking history function and logging of ambient temp. & RH by using the optional Temp/RH sensor, all designed for a better quality control.





Temp/RH sensor

USB & LAN Interfaces

Data acquisition software, 701, can collect and store data in CSV format for easy data management and transfer to other software applications.

Enriched Data Memory Function

100 data sets can be re-analyzed for single titration system. (200 data sets for dual system)

Fast Titration Mode

Titration time can be shortened. (Not applicable for some applications)

Superb-Electrode & Titration Kit for Various Titration Needs

Micro-Titration Kit (optional)

Micro-titration kit is ready with combined pH electrode for micro solution and silver combined electrode.

It enables less production of waste solution

(Not applicable for some applications)

Minimum volume: approx. 10 mL Maximum volume: approx. 20 mL

Configuration

Adaptor, Titration nozzle, Titration cell (50 pcs.), O-ring P-5 (2 pcs.), O-ring

P12 (2 pcs.), and Stirring bar (2 pcs.)



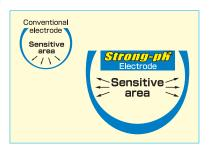
Worry-Free Operation with Durable Glass Electrode

What is the "Strong & Float" pH Electrode?


Strong: Strength of the tip part is reinforced greatly (more than 10 times tougher than our conventional type)

Float : Built-in floating stick helps user to check inner solution concentration

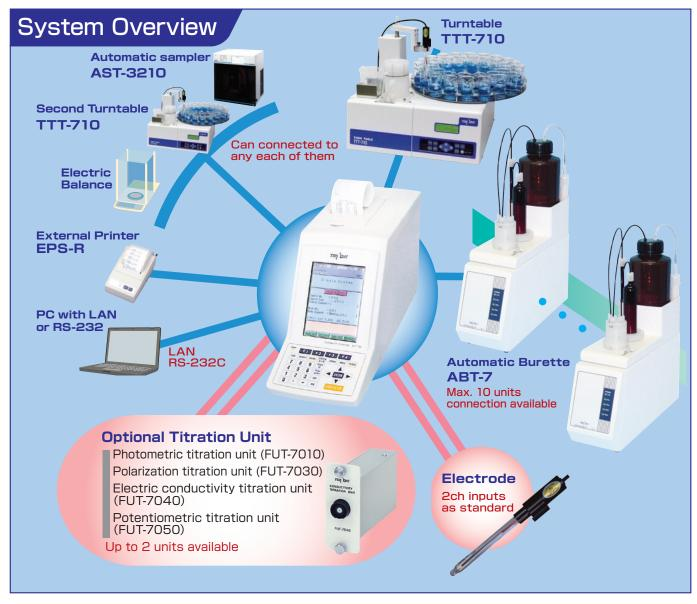
at a glance



Printout Sample



Modular Concept Allows Expansion for Your Future Needs

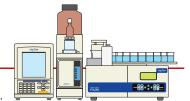


System Examples

Automatic Multiple Sample Titration System

AUT-701 + TTT-710

Multiple sample titration can be done automatically by setting pretreated samples on the turntable. The FLEX function allows operators to change titration condition of each sample. (For example, Table #1 to #5: pH measurement, over #6: neutralization titration)





AUT-701(Dual System) + TTT-710 × 2

Different two kinds of multiple titration system can be configured at the same time.



Automatic Multiple Sample Titration System with Automatic Sampler

AUT-701 + TTT-710 + AST-3210

Series of multiple sample operations (measurement – dilution – reagent dispense – titration – cleaning) can be performed automatically after setting samples on the turntable.



Peripheral Equipment



Automated Continuous Multiple Sample Measurement Capability

Turntable TTT-710

Easy maintenance

Electrode cleaning tank and electrode storage tank are placed on the front of the unit. This enables easy maintenance of tubes, electrodes, etc.

Wide-range of electrode cleaning modes available

Pure water shower cleaning comes as a standard feature.

Chemical cleaning, bubbling cleaning, and air blow modes are also available as optional features.

Analyzer mount for extra spacesaving (optional)

Specifications

Display		LCD
	12 samples	200mL beaker, 300mL tall beaker (Our recommendation: Glass beakers manufactured by AGC TECHNO GLASS CO., LTD. or HARIO CO., LTD.)
Number of samples/ Beakers used	18 samples	100mL tall beaker (Our recommendation: Glass beakers manufactured by AGC TECHNO GLASS CO., LTD. or HARIO CO., LTD.)
	36 samples	30mL beaker, 50mL tall beaker (Our recommendation: Glass beakers manufactured by AGC TECHNO GLASS CO., LTD.)
	60 samples	20mL dedicated beaker (H-20 beaker manufactured by NICHIDEN RIKA- GLASS CO., LTD.)
	100 samples	20mL dedicated beaker (H-20 beaker manufactured by NICHIDEN RIKA- GLASS CO., LTD.)
Stirring method		Standard: Magnetic stirring Option: Propeller stirring
Cleaning mode*		(1)Pure water shower → Air blow (2)Pure water showling → Pure water shower → Air blow (3)Chemical shower → Pure water shower → Air blow (4)Chemical bubbling → Pure water shower → Air blow (5)Chemical bubbling → Pure water bubbling → Pure water shower → Air blow (6)Chemical bubbling → Chemical shower → Air blow (7)Chemical shower → Air blow (8)Chemical bubbling → Pure water bubbling → Chemical shower → Air blow Note: -Air blow Cleaning is available when the optional air pump box is installed. -Chemical cleaning is available when the optional external control box and chemical pump are installed -Subbling cleaning is available when the optional air pump box and waste water valve are installed.
Cleaning time		0-9999 seconds
Detection of final sample		Possible by using completion detection pin or defining the final sample number by key operation
Cleaning tank material		Polypropylene
Performance-guaranteed temperature		5-40℃
Power requirements		100-240VAC, 50/60Hz

		When 100VAC is applied: Approx. 60VA at the maximum When 240VAC is applied: Approx. 90VA at the maximum
consumption	When optional product is connected	When 100VAC is applied: Approx. 100VA at the maximum When 240VAC is applied: Approx. 130VA at the maximum
Main unit (not including table) Dimensions When table is attached		Approx. W440 x H409 x D391mm
		Approx. W566 x H409 x D507mm
1/	Maximum dimensions when in operation	Approx. W566 x H534 x D507mm
Weight of main unit		Approx. 16kg (Not including table and electrodes)

Standard Accessories

Table (Specify either for 12, 18, 36 or 60 samples)
Electrode cartridge (Specify a suitable type depending on the number of samples/purpose)
Cleaning water tank (10L, with liquid level sensor)
Waste water tank (10L, with liquid level sensor)
Cleaning water tube (3m)
Waste water hose (1.5m)
Completion detection pin
Power cord
2P-3P conversion adapter
Disposable beaker
Operation manual

Options

Product	Code No.
Turntable connection cable (2m) Cable for connection to AUT-701, TA-70, TS-70 or TP-70	7075670K
Air pump box (for air blow)	7400560U
Air pump box (for air blow and bubbling)	7401640U
Waste water valve for TTT-710 (pinch cock)	7401650U
Waste water valve for TTT-710 (solenoid valve)	7401660U
Propeller stirring unit (for table for 12 or 18 samples)	7401670U
Propeller stirring unit (for table for 36 samples)	7401680U
Propeller stirring unit (for table for 60 or 100 samples)	7401690U

^{*}For further information regarding chemical cleaning, please contact us.

Full Automatic Operation ~ Measurement to Cleaning

Automatic Sampler AST-3210



Principle	Three-way stopvalve switching measuring tube			
Sample volume	About 0.2 – 20 mL (fixed loop volume [measuring tube])			
Repeatability	0.5% or less for 10 mL sample as CV value			
Measurement vessel	Material : hard glass, Number of electrode : Max. 4 Max. volume : approx.150 mL, Number of titration nozzle : Max. 4 Min. required volume : about 100 mL			
Alarm indication	Pure water empty, Waste water full, System abnormal			
Tanks for waste water & pure water	20 L plastic tank			
Power source	AC line 50/60Hz			
Power consumption	Approx. 100VA			
External dimensions & Weight	Approx. W565 mm × H635 mm × D480 mm, approx. 45 kg			

^{*}The attachment cable for the titrator, trunk cable for electrode and others are sold separately based on the model designation

Data Acquisition Software for PC

Data Acquisition Software 701 7075650K

Capable of importing data to PC in the CSV format using USB memory, LAN or RS-232.

For System Expansion (Dual Titration)

Automatic Burette



Magnetic Stirrer ST-7



For Plain Paper Printing

External Printer EPS-R



Optional Units

Photometric Titration Unit Two wave length auto switching available

FUT-7010 (Immersion electrode OPE-21A attached)

Used to detect the color variation of indicator and used for quantitative analysis of metallization like plating solution.

*The adaptor is built into the titrator and the amp. unit is standalone.



Amp. unit dimension : Approx. W102 X H153 X D119 mm Standard interference filter : 530 nm, 630 nm

Polarization Titration Unit

FUT-7030 (Twin platinum electrode HDP-303 attached)

Used for iodide value or diazo titration.

*This unit is built into the titrator.

Measuring method : constant-current voltage method, constant-voltage current method Detecting electrode: twin platinum electrode (HDP-303)

Applied voltage : 0 + /-1,000 mV (settable at optimum voltage) Applied current : 0 + /-1,000 μ A (settable at optimum voltage)



Potentiometric Titration Unit

FUT-7050 (Electrode is option)

*This unit is built into the titrator.

mV : 0 +/- 2,000.0 mV Temperature: 0-100.0°C



Electric Conductivity Titration Unit

FUT-7040 (Conductivity cell CT-57101B attached)

Can be used for electric conductivity measurement.

*This unit is built into the titrator.

Measuring method: AC two electrode method

: 0-200.0S/m Measuring range

(depends on cell) Manual ranging when titration set by titrator.

Temperature : 0−100.0°C



Electrodes

Application	Description	Code	Remarks
	pH combined electrode (general purpose)	GST-5741C	One of standard accessories of AUT-701
Neutralization titration	pH combined electrode (precision measurement)	ELP-035	
	pH combined electrode (double junction)	ELP-062	Junction is replaceable. Effective against KCI inner solution outflow problem
Redox titration	ORP combined electrode (general purpose)	PS-5111C	
Redox titration	ORP combined electrode (double junction)	ELM-016	Junction is replaceable. Effective against KCI inner solution outflow problem
Salinity titration	Silver combined electrode (general purpose)	ELX-006	Junction is replaceable
Non-aqueous titration	Glass electrode (general purpose)	HGS-2005	Optional electrode adapter (OJD00001) and electrode holder
Non-aqueous titration	Reference electrode (double junction)	HS-305DS	(S-HLD-S) will be required.
Photometric titration	Immersion electrode	OPE-21A	Attached with photometric titration unit
Polarization titration	Twin platinum electrode	HPD-303	Attached with polarization titration unit
Electric conductivity titration	Electric conductivity cell	CT-57101B	Attached with electric conductivity titration unit

Parts & Solutions

Parts for titrator

Description	Code	Remarks		
Magnetic stirrer	ST-7			
Electrode stand with stopper	6948810K			
Electrode holder	OIB00001	Standard accessories of AUT-701		
Electrode attachment (G)	0IB00004	For dual system separate order would be required		
Electrode attachment (J)	0IB00005			
Electrode attachment (N)	0IB00008			
Electrode adapter	0JD00001	Required for using glass electrodes and reference electrodes		
Electrode holder	S-HLD-S	hequiled for using glass electrodes and reference electrodes		
Electrode relaying lead wire (1m)	OGB00001			
Electrode relaying lead wire (3m)	0GB00002			
Micro-titration kit	7075600K	Content: Adaptor, Titration nozzle, Titration cell (50 pcs.), O-ring P-5 (2 pcs.), O-ring P12 (2 pcs.), Stirring bar (2 pcs.)		
Turntable connection cable (2m)	7075670K	For TTT-510 connection		
AST connection cable (2m)	7075710K	For AST-3210 connection		
RS-232 cable (2m)	0GC00002	For PC connection (D-sub9p for PC connection)		
Reference electrode inner solution RE-1, 100mL	143F230	For reference electrode (HS-305DS and others)		
Reference electrode outer solution RE-2, 100mL	143F238	For electrode for salinity titration		
Printer chart paper (5 rolls/pack)	PAP-HCS	For internal printer, one of standard accessories of AUT-701		

Parts for burette

Description	Code	Remarks
Unit plate (for 1mL to 20mL syringe)	7075610K	
Unit plate (for 50mL syringe)	7075620K	
20mL brown syringe	AUT-045P	
50mL brown syringe	P000010	
10mL brown syringe	AUT-046P	
5mL brown syringe	AUT-047P	
1mL brown syringe	AUT-048P	
Degassing nozzle (for 1mL to 20mL syringe)	P000070	
Degassing nozzle (for 50mL syringe)	P000071	
Titration nozzle (for micro titration)	AST-P008	
Reagent bottle with tube joint	7075630K	1,000mL translucent brown plastic bottle
Carbon dioxide adsorbent with tube	7075640K	One of standard accessories of ABT-7
Teflon tube, black, 2m (for 5mL to 20mL syringe)	AUT-022P	For 5mL to 50mL syringe
Teflon tube, black, 2m (for 1mL syringe)	AUT-024P	Only for 1mL syringe

Single Titration System Automatic Titrator AUT-701 + Automatic Burette ABT-7+ Magnetic Stirrer ST-7

Automatic Titrator AUT-701

Displayed Item Operational key/operating method Titration/measuring method Number of titration steps Titration control system Number of connectable auto. burettes pH calibration pH standard solution pH measurement Electric conductivity temperature compensation range for pH measurement Validation support function Validation support function	Color graphic LCD with back light Simultaneous indication of titration curve, titration volume, pH(mV), temperature and titration time Changing ower display of System A/System B display when dual system Ambient temperature and relative humidity when optional Temp. & RH sensor used Flat key Dialog method by function keys and ten keys Inflection point detection titration Set point titration Full volume titration (inflection point detection/set point) Intersection detection titration Stat titration Preliminary titration pka measurement pH/mV measurement pH adjustment Electric conductivity measurement Up to 5 steps (up to 2 steps for intersection titration) Standard mode User mode User mode User sequential titration): 20/system Single titration system (system A) Dual titration system (system A) Dual titration system (system A) Simultaneous titration/measurement available pH : 0.00-14.00 mV : 0.0+/-2,000.0mV Temperature Constant voltage current method: 0-2.000 µA 0-200.0 µA 0-1000 µA (by range selection) Constant current voltage method: 0.0+/-2000.0mV
Operational key/operating method Titration/measuring method Number of titration steps Titration control system Number of electrode inputs Number of connectable auto. burettes PH calibration PH standard solution User's PH standard solution User's PH standard solution PH standard solution User's PH measurement Electric conductivity temperature compensation range for pH measurement Validation support function	temperature and titration time Changing over display of System A/System B display when dual system Amblent temperature and relative humidity when optional Temp. & RH sensor used Flat key Dialog method by function keys and ten keys Inflection point detection titration Set point titration Full volume titration (inflection point detection/set point) Intersection detection titration Stat titration Preliminary titration pka measurement pH my measurement pH adjustment Up to 5 steps (up to 2 steps for intersection titration) Standard mode : 20/system User mode : 40/system Link mode (for sequential titration) : 20/system Single titration system (system A) Dual titration system (system A) Dual titration system (system A/System B) Simultaneous titration/measurement available pH : 0.00-14.00 mV : 0.0+/-2.000.0mV Temperature : 0.0-100.0°C Constant voltage current method : 0-2.000 µA 0-20.00 µA 0-20.00 µA 0-1000 µA (by range selection)
Titration/measuring method Number of titration steps Titration mode Titration control system Titration control system Number of connectable auto. burettes pH calibration pH standard solution User's pH stand. sol. setting Temperature compensation range for pH measurement Electric conductivity temperature compensation range for pH measurement Electric conductivity temperature compensation range for pH measurement Electric conductivity temperature compensation range for pH measurement Validation support function Validation support function	Dialog method by function keys and ten keys Inflection point detection titration Set point titration Set point titration (inflection point detection/set point) Intersection detection titration Stat titration Preliminary titration pka measurement pH/mV measurement pH/mV measurement pH adjustment Electric conductivity measurement Up to 5 steps (up to 2 steps for intersection titration) Standard mode : 20/system User mode : 40/system Link mode (for sequential titration) : 20/system Single titration system (system A/system B) Simultaneous titration/measurement available pH : 0.00–14.00 mV : 0.0+/-2.000.0mV Temperature : 0.0–100.0°C Constant voltage current method : 0–2.000 μ A 0–20.00 μ A 0–20.00 μ A 0–1000 μ A (by range selection)
Number of titration steps Titration mode Titration control system Number of control system Number of connectable auto. burettes pH calibration pH standard solution pH standard solution pH standard solution get ph measurement Electric conductivity temperature compensation range for pH measurement Electric conductivity temperature compensation range for pH measurement Electric conductivity temperature compensation range for pH measurement Temperature compensation range for pH measurement Electric conductivity temperature compensation range for pH measurement Temperature compensation range for pH measurement Electric conductivity temperature compensation range for pH measurement Temperature compensation range for pH measurement Electric conductivity temperature compensation range for pH measurement Temperature compensation range for pH measurement Electric conductivity temperature compensation range for pH measurement Temperature compensation range for pH measurement Electric conductivity temperature compensation range for pH measurement Temperature compensation range for pH measurement Electric conductivity temperature compensation range for pH measurement Temperature compensation range for pH measurement Electric conductivity temperature compensation range for pH measurement Temperature compensation range for pH measurement Electric conductivity temperature compensation range for pH measurement Temperature compensation range for pH measurement Electric conductivity temperature compensation range for pH measurement Temperature compensation range for pH measurement Electric conductivity temperature compensation range for pH measurement range for pH m	Set point titration Full volume titration Full volume titration (inflection point detection/set point) Intersection detection titration Stat titration Preliminary Preliminary
Titration mode Titration control system Measuring item/range Number of electrode inputs Number of connectable auto. burettes pH calibration pH standard solution User's pH stand. sol. setting Temperature compensation range for pH measurement Electric conductivity temperature compensation range Stand. temp. setting Temp. coefficient Validation support function Validation support function	$\begin{array}{c} \text{Standard mode} & : 20/\text{system} \\ \text{User mode} & : 40/\text{system} \\ \text{Link mode (for sequential titration)} & : 20/\text{system} \\ \text{Single titration system (system A)} \\ \text{Dual titration system (system A/system B)} \\ \text{Simultaneous titration/measurement available} \\ \text{pH} & : 0.00-14.00 \\ \text{mV} & : 0.0+/-2.000.0\text{mV} \\ \text{Temperature} & : 0.0-100.0\text{°C} \\ \text{Constant voltage current method} & : 0-2.000\mu\text{A} \\ 0-20.00\mu\text{A} \\ 0-200.0\mu\text{A} \\ 0-1000\mu\text{A} \\ (\text{by range selection)} \\ \end{array}$
Titration mode Titration control system Titration control system Discrete system Measuring item/range Number of electrode inputs Number of connectable auto. burettes pH calibration pH standard solution User's pH stand sol. setting Temperature compensation range for pH measurement Electric conductivity temperature compensation range for pH measurement Electric conductivity temperature compensation range for pH measurement Temperature compensation range for pH measurement Electric conductivity temperature compensation range for pH measurement Validation support function Validation support function	User mode : 40/system Link mode (for sequential titration) : 20/system Single titration system (system A) Dual titration system (system A/system B) Simultaneous titration/measurement available pH : $0.00-14.00$ mV : $0.0+/-2.000.0$ mV Temperature : $0.0-100.0$ °C Constant voltage current method : $0-2.000\mu$ A $0-20.00\mu$ A $0-20.00\mu$ A $0-1000\mu$ A (by range selection)
Measuring item/ range Number of electrode inputs Number of connectable auto. burettes pH calibration pH standard solution J User's pH stand. sol. setting Temperature compensation range for pH measurement Electric conductivity temperature compensation range Stand. temp. setting Conductivity temperature compensation range for pH measurement Electric conductivity temperature compensation range for pH measurement Validation support function Validation support function	$\begin{array}{c} \text{Dual titration system (system A/system B)} \\ \text{Simultaneous titration/measurement available} \\ \text{pH} & : 0.00-14.00 \\ \text{mV} & : 0.0+/-2.000.0\text{mV} \\ \text{Temperature} & : 0.0-100.0\text{°C} \\ \text{Constant voltage current method} : 0-2.000\mu\text{A} \\ & 0-20.00\mu\text{A} \\ & 0-100.0\mu\text{A} \\ & 0-1000\mu\text{A} \\ & 0& 0& 0& 0& 0 \\ \text{(by range selection)} \\ \end{array}$
Measuring item/range Number of electrode inputs Number of connectable auto. burettes pH calibration JH standard solution User's pH stand. sol. setting Generature compensation range for pH measurement Electric conductity temperature compensation range for pH measurement Electric conductity temperature compensation range for pH measurement Electric conductity temperature compensation range Stand. temp. setting Temp. coefficient Validation support function	pH : 0.00-14.00 mV : 0.0+/-2,000.0mV Temperature : 0.0-100.0°C Constant voltage current method : 0-2.000μA 0-20.00μA 0-1000μA 0-1000μA (by range selection)
Number of electrode inputs Number of connectable auto. burettes PH calibration PH standard solution User's pH stand. sol. setting Temperature compensation range for pH measurement Conductivity temperature compensation T	Electric conductivity : by cell
Number of connectable auto. burettes pH calibration pH standard solution User's pH stand. sol. setting Temperature compensation range for pH measurement Conductivity temperature compensation Stand. temp. setting Temp. coefficient Temp. coefficient Validation support function	Max. 4 channels 2 pcs. of pH/mV input installed as standard
auto. burettes PH calibration PH standard solution User's PH stand. sol. setting Temperature compensation range for pH measurement Electric conductivity temperature compensation Temperature compensation Temperature compensation Temp. coefficient A Validation support function A Validation support FE S S	3rd & 4th channels are for optional titration units
pH standard solution User's pH stand. sol. setting Temperature compensation range for pH measurement Electric conductivity temperature compensation Temp. coefficient Temp. coefficient Validation support function P S S S	Max. 10 units
User's pH stand. sol. setting Temperature compensation range for pH measurement Electric conductivity temperature compensation Tamper ature compensation Temperature Temperature Compensation Temperature Compensation Temperature Compensation Temperature Temperature Compensation Temperature Compensation Temperature Temperature Compensation Tempera	Automatic 3-point calibration (manual calibration only for user's standard solutions)
Temperature compensation range for pH measurement Electric conductivity temperature compensation range Stand. temp. setting Temp. coefficient A A Validation support function Temperature A A P S S S S S S S S S S S S	JIS standard solutions/US standard solutions/User's specified standard solutions Given standard solution table input: 3 points
Electric conductivity temperature compensation Temperature compensation Temperature Plant temperature compensation Temperature properties of Tempera	0.0-100.0°C
Validation support function	ATC (auto. temp. compensation) : 0.0-100.0°C MTC (manual temp. compensation) : 0.0-100.0°C TC off available 0.0-100.0°C
Validation support function	0.0-100.0℃
F	Ambient condition display, record (ambient temp., relative humidity) pH calibration history : Max. 20 calibrations Self check up history : Max. 6 (by checking input) Periodical check up history : Max. 10 (by standard solution) Burette volume checking history : Max. 6 (data in burette) Electrode management alarm (date management) Reagent replacement alarm (date management) Syringe replacement alarm (date or numbers of strokes management) Reagent empty alarm (alarm point setting available)
-	100 data sets in case of single titration system
	200 data sets in case of dual titration system Internal line thermal printer
Communication L	RS-232 × 5ch. #1: Automatic burette (Max. 10 units connectable) #2: PC #3: Turntable (TTT-510)
	#4: One from among Auto sampler AST-3210, electric balance and Turntable TTT-510 #5: External printer EPS-R LAN × 1 USB(host) × 1
Power source A Power consumption N	electric balance and Turntable TTT-510 #5: External printer EPS-R LAN × 1 USB(host) × 1 5-35°C, 85% or less (without condensation)
Dimensions & weight A	electric balance and Turntable TTT-510 #5: External printer EPS-R LAN × 1 USB(host) × 1 5-35°C, 85% or less (without condensation) AC100V-240V 50/60Hz

Standard Accessories

Description	Code
Magnetic stirrer	ST-7
pH electrode (Strong pH combined electrode)*	GST-5741C
pH4.01 standard solution, 500mL*	143F191
pH6.86 standard solution, 500mL*	143F192
Reference electrode internal solution, 50mL *	=
Electrode stand with stopper	6948810K
Electrode holder	OIB00001
Electrode attachment (G)	0IB00004
Electrode attachment (J)	0IB00005
Electrode attachment (N)	0IB00008
Printer chart paper (2 rolls)	-
Instruction manual	_

^{*}Not attached when no electrode & no standard solution assigned

Automatic Burette ABT-7

Indication	Curingo ciao indication I ED		
	Syringe size indication : LED		
Syringe size setting	Digital rotary switch		
Syringe	Fine inner grinding position type 20mL brown glass syringe		
C) in igo	1mL, 5mL, 10mL and 50mL syringes are option		
Wetted material	Teflon, Daiflon, hard glass		
Using tube	ID2mm × OD3mm black Teflon tube		
Osing tube	(ID1mm × OD3mm black Teflon tube when 1mL syringe)		
Absorption time	Approx. 20 seconds for full stroke		
	50mL syringe : 2-150mL/min		
	20mL syringe: 0.6-60.0mL/min		
Discharge rate	10mL syringe : 0.3-30.0mL/min		
	5mL syringe : 0.2-15.0mL/min		
	1mL syringe : 0.03-3.00mL/min		
	50mL syringe: 0.0025mL		
	20mL syringe : 0.001mL		
Minimum dropping	10mL syringe : 0.0005mL		
volume	5mL syringe : 0.00025mL		
	1mL syringe : 0.00025mL		
	In case of 20mL syringe		
Accuracy of			
burette	Whole volume error : +/-0.1%		
\/-!:- -+:	Repeatability : +/-0.01mL		
Validation support	Burette volume checking history : Max. 6		
Outlet for peripheral	One for burette and one for magnetic stirrer		
equipment			
Ambient temp. & RH	5-35℃, 85% or less (without condensation)		
Power source	AC100V-240V 50/60Hz		
Power consumption	Approx. 30VA		
Dimensions & weight	Approx. W110 × H396 × D346 mm, Approx. 5.4 kg		

Standard Accessories

Description	Code			
Unit plate (for 1mL to 20mL syringe)	7075610K			
Reagent bottle with 1,000mL translucent brown plastic bottle	7075630K			
Carbon dioxide adsorbent with tube	7075640K			
20mL brown syringe	AUT-045P			
Syringe attachment	AUT-066P			
Degassing nozzle (for 1mL to 20mL syringe)	P000070			
Nozzle cleaning attachment	AUT-067P			
Nozzle purge tube	P000108			
Teflon tube, black, 2m	AUT-022P			
Burette connection cable, 0.9m	118B641			
Instruction manual	-			

Magnetic Stirrer

_	
Usable beaker	Up to 200mL beaker
External connection terminal	Power for overhead rod type stirrer
Power source	AC100V-240V 50/60Hz
Power consumption	Approx. 5VA
Dimensions & weight	Approx. W110 × H73 × D135 mm, Approx. 0.8 kg

Standard Accessories

Description	Code
Stirring bar	107D039

^{*} When measuring EC in the titration mode, there is only the fixed range available.

Analysis Solutions for a Wide Range of Applications

Chemistry

Composition analysis, saponification value, acid value, epoxy equivalence, diazotization titration

Environmental

Pharmaceuticals



Potentiometric titration, gastric acidity analysis

Food Processing



Acidity, salinity, vitamin C, peroxide value



Acidity, alkalinity, hardness, residual chlorine

Petrochemicals



Neutralization number and bromine number of petrochemical product, hydrogen sulfide in desulfurization waste water

Metal Plating



Acid/alkali in nickel planting liquid, metal composition analysis

Electronics



Free acid in etching liquid for printed circuit card, free acid in surface treatment liquid

DKK-TOA CORPORATION



Do not operate producuts before consulting instruction manual.

International Sales Department: DKK-TOA Corporation

29-10, 1-Chome, Takadanobaba, Shinjuku-ku, Tokyo 169-8648 Japan

Tel: +81-3-3202-0225 Fax: +81-3-3202-5685